

- COTTON
- COCUDAKL
- KAPAS

Kedia Stock & Commodities Research Pvt. Ltd.





Cotton Complex

Commodity	Expiry	Open	High	Low	Close	% Change
COTTONCANDY	30-Sep-24	56800.00	57000.00	56600.00	56790.00	-0.12
COCUDAKL	20-Aug-24	2,899.00	2,928.00	2,841.00	2,863.00	-0.90
COCUDAKL	20-Sep-24	3,104.00	3,117.00	3,002.00	3,016.00	-1.44
KAPAS	30-Apr-25	1,597.00	1,597.00	1,583.50	1,588.00	-0.35

International Rates

Commodity	Price	Open	High	Low	% Chg
US COTTON	68.02	68.09	68.26	68.00	-0.06
ZCE COTTON	14115.00	14145.00	14175.00	14030.00	0.00
ZCE COTTON YARN	19800.00	19800.00	19800.00	19800.00	-0.25
USDINR	83.80	83.82	83.70	83.81	0.03


Cottoncandy settled down by -0.12% at 56,790 due to profit booking after initial support from declining cotton acreage in Punjab, Haryana, and Rajasthan. These states reported a total of 10.23 lakh hectares under cotton, significantly down from last year's 16 lakh hectares. Punjab saw a reduction to 97,000 hectares, far below the 7.58 lakh hectares in the 1980s and 1990s. Similarly, Rajasthan's cotton area dropped from 8.35 lakh hectares last year to 4.75 lakh hectares this year, and Haryana saw a decrease from 5.75 lakh hectares to 4.50 lakh hectares in 2024. Further support for Cottoncandy came from delays in shipments from the US and Brazil, triggering demand for Indian natural fiber from neighboring mills. A firm trend in cottonseed prices is also sustaining natural fiber prices, even as sowing for the Kharif 2024 season begins in southern states like Karnataka, Telangana, and Andhra Pradesh, which have started receiving monsoon rains. The trade expects increased cotton acreage in Telangana as some chili farmers shift to cotton due to weak spice crop prices. The 2024/25 US cotton projections indicate higher beginning and ending stocks, with production, domestic use, and exports unchanged. The season average upland farm price dropped by 4 cents to 70 cents per pound. Ending stocks are 400,000 bales higher at 4.1 million. Globally, the 2024/25 balance sheet shows increased beginning stocks, production, and consumption, with world ending stocks projected 480,000 bales higher at 83.5 million. In Rajkot, a major spot market, the price ended at 27,282.4 Rupees, dropping by -0.22%. Technically, the market is under fresh selling with a gain in open interest by 0.58% to settle at 172 as prices fell by -70 rupees. Cottoncandy finds support at 56,600, with a potential test of 56,400 levels. Resistance is expected at 57,000, with prices potentially testing 57,200 if surpassed.

Disclaimer: http://bit.ly/2ziDavw











Spot Rates

Commodity	Location	Price	% Chg
29 mm Cotton	राजकोट	27,282.40	-0.22
29 mm Cotton	कादी	27,082.40	-0.61

Open Interest Snapshot

Commodity	Expiry	% Change	% Oi Change	Oi Status
COTTONCANDY	30-Sep-24	-0.12	0.58	Fresh Selling

Technical Chart



BUY COTTONCANDY SEP @ 56400 SL 56000 TGT 56800-57000. MCX

Trading Levels

Commodity	Expiry	Close	R2	R1	PP	\$1	\$2
COTTONCANDY	30-Sep-24	56790.00	57200.00	57000.00	56800.00	56600.00	56400.00

Disclaimer: http://bit.ly/2ziDavw











Spot Rates

Commodity	Location	Price	% Chg
Cotton Seed Oilcake	आकोला	2,966.35	0.19
Cotton Seed Oilcake	कादी	3,043.85	-0.27

Open Interest Snapshot

Commodity	Expiry	% Change	% Oi Change	Oi Status
COCUDAKL	20-Aug-24	-0.90	1.01	Fresh Selling
COCUDAKL	20-Sep-24	-1.44	2.68	Fresh Selling

Technical Chart



BUY COCUDAKL AUG @ 2840 SL 2800 TGT 2890-2940. NCDEX

Trading Levels

Commodity	Expiry	Close	R2	R1	PP	\$1	\$2
COCUDAKL	20-Aug-24	2,863.00	2964.00	2877.00	2877.00	2826.00	2790.00
COCUDAKL	20-Sep-24	3,016.00	3160.00	3045.00	3045.00	2973.00	2930.00

Disclaimer: http://bit.ly/2ziDavw









Spot Rates

Commodity	Location	Price	% Chg
Kapas	राजकोट	1,503.65	-0.23
Kapas	कादी	1,499.20	0.41

Open Interest Snapshot

Commodity	Expiry	% Change	% Oi Change	Oi Status
KAPAS	30-Apr-25	-0.35	0.82	Fresh Selling

Technical Chart



BUY KAPAS APR @ 1575 SL 1560 TGT 1595-1605. NCDEX

Trading Levels

Commodity	Expiry	Close	R2	R1	PP	\$1	S 2
KAPAS	30-Apr-25	1,588.00	1604.00	1597.00	1590.00	1583.00	1576.00

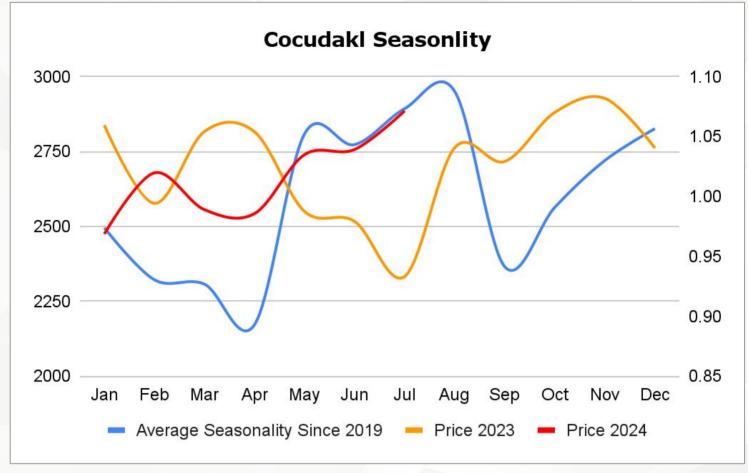
Disclaimer: http://bit.ly/2ziDavw

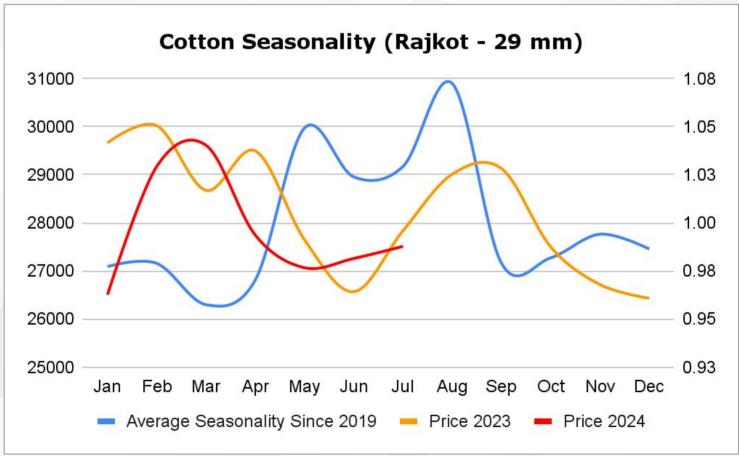














Disclaimer: http://bit.ly/2ziDavw











This Report is prepared and distributed by Kedia Stocks & Commodities Research Pvt Ltd. Our SEBI REGISTRATION NUMBER - INH000006156. for information purposes only. The recommendations, if any, made herein are expressions of views and/or opinions and should not be deemed or construed to be neither advice for the purpose of purchase or sale through KSCRPL nor any solicitation or offering of any investment /trading opportunity. These information/opinions/ views are not meant to serve as a professional investment guide for the readers. No action is solicited based upon the information provided herein. Recipients of this Report should rely on information/data arising out of their own investigations. Readers are advised to seek independent professional advice and arrive at an informed trading/investment decision before executing any trades or making any investments. This Report has been prepared on the basis of publicly available information, internally developed data and other sources believed by KSCRPL to be reliable. KSCRPL or its directors, employees, affiliates or representatives do not assume any responsibility for or warrant the accuracy, completeness, adequacy and reliability of such information/opinions/ views. While due care has been taken to ensure that the disclosures and opinions given are fair and reasonable, none of the directors, employees, affiliates or representatives of KSCRPL shall be liable for any direct, indirect, special, incidental, consequential, punitive or exemplary damages, including lost profits arising in any way whatsoever from the information/opinions/views contained in this Report. The possession, circulation and/or distribution of this Report may be restricted or regulated in certain jurisdictions by appropriate laws. No action has been or will be taken by KSCRPL in any jurisdiction (other than India), where any action for such purpose (s) is required. Accordingly, this Report shall not be possessed, circulated and/ or distributed in any such country or jurisdiction unless such action is in compliance with all applicable laws and regulations of such country or jurisdiction. KSCRPL requires such a recipient to inform himself about and to observe any restrictions at his own expense, without any liability to KSCRPL. Any dispute arising out of this Report shall be subject to the exclusive jurisdiction of the Courts in India.



KEDIA STOCKS & COMMODITIES RESEARCH PVT LTD

Mumbai, India

SEBI REGISTRATION NUMBER - INHO00006156

For more details, please contact: +91 93234 06035 / 96195 51022

Email: info@kediaadvisory.com

Regd.Off.: 1, 2, 3 & 4, 1st Floor, Tulip Bldg, Flower Valley Complex, Khadakpada Circle, Kalyan-(W), Mumbai-421301